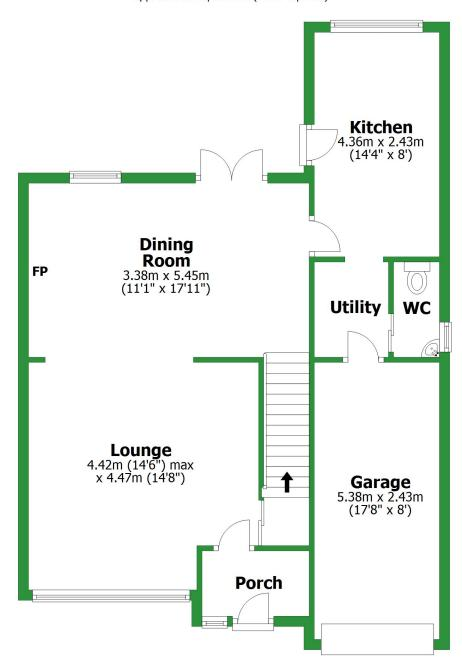
Ground Floor

Approx. 73.6 sq. metres (792.3 sq. feet)

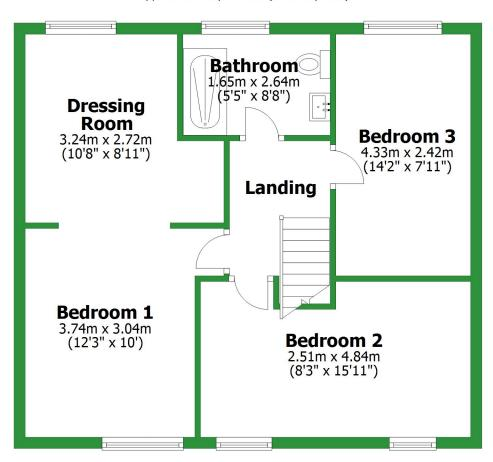


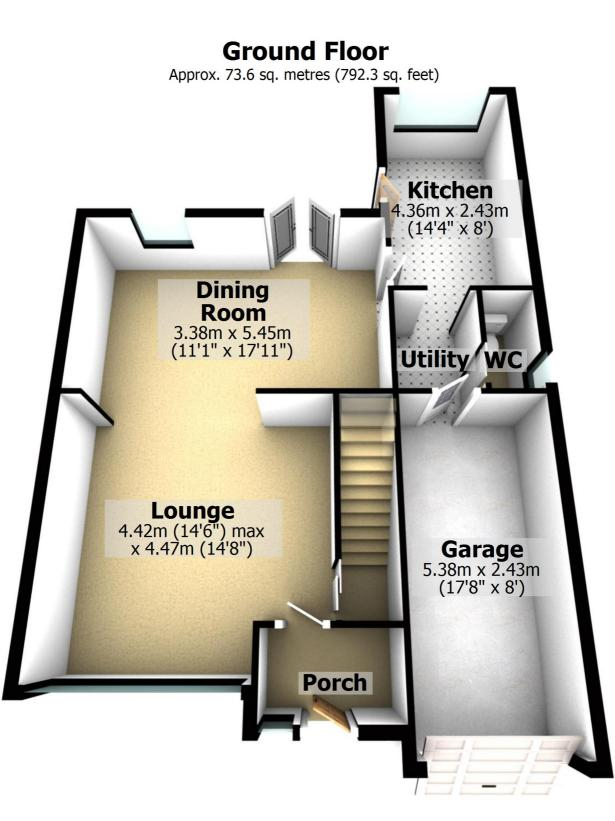
Total area: approx. 130.8 sq. metres (1408.4 sq. feet)

For illustritive purposes only. Not to scale. All sizes are approximate. Plan produced using PlanUp.

First Floor

Approx. 57.2 sq. metres (616.1 sq. feet)





Total area: approx. 130.8 sq. metres (1408.4 sq. feet)

For illustritive purposes only. Not to scale. All sizes are approximate.

Plan produced using PlanUp.

First Floor Approx. 57.2 sq. metres (616.1 sq. feet)

Bedroom 1
3.74m x 3.04m
(12'3" x 10')

Bedroom 2
2.51m x 4.84m
(8'3" x 15'11")