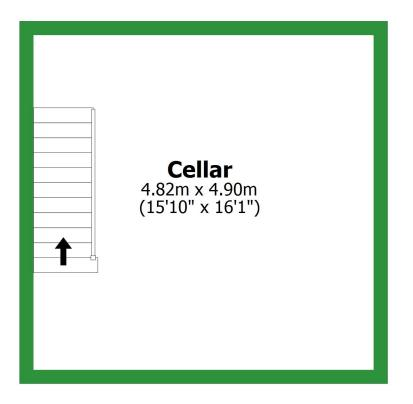
Basement

Approx. 23.6 sq. metres (254.2 sq. feet)

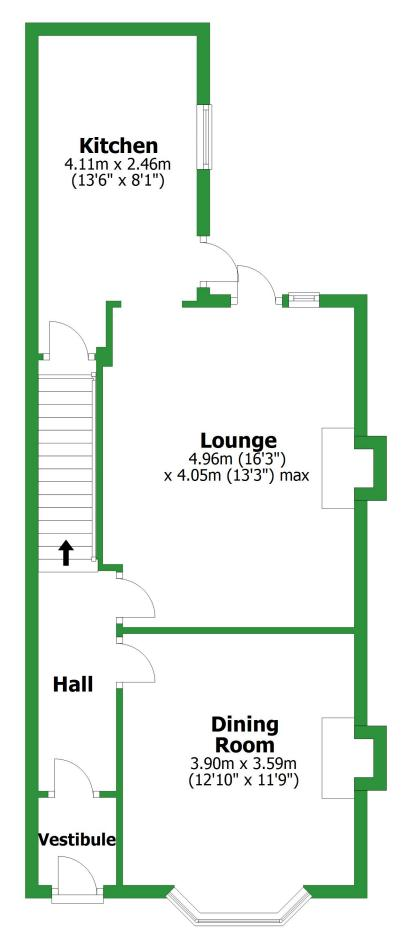


Total area: approx. 128.6 sq. metres (1384.4 sq. feet)

For illustritive purposes only. Not to scale. All sizes are approximate. Plan produced using PlanUp.

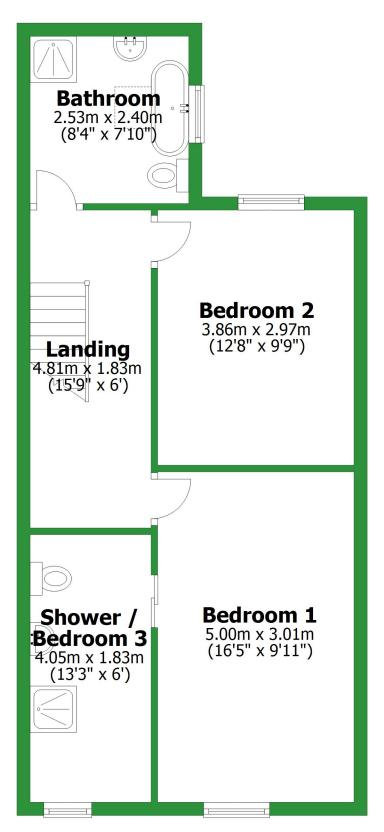
Ground Floor

Approx. 54.8 sq. metres (589.6 sq. feet)




First Floor

Approx. 50.2 sq. metres (540.5 sq. feet)



Basement

Approx. 23.6 sq. metres (254.2 sq. feet)



Total area: approx. 128.6 sq. metres (1384.4 sq. feet)

For illustritive purposes only. Not to scale. All sizes are approximate. Plan produced using PlanUp.

