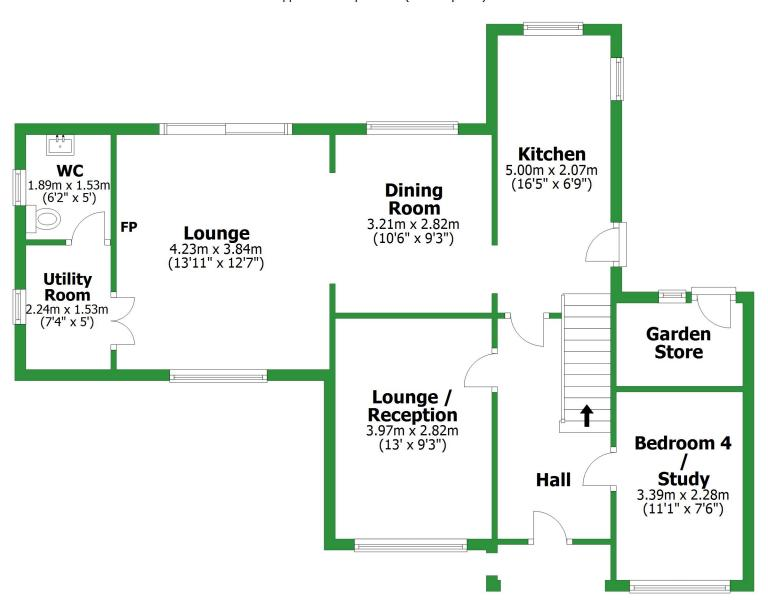
## **Ground Floor**

Approx. 76.7 sq. metres (825.7 sq. feet)

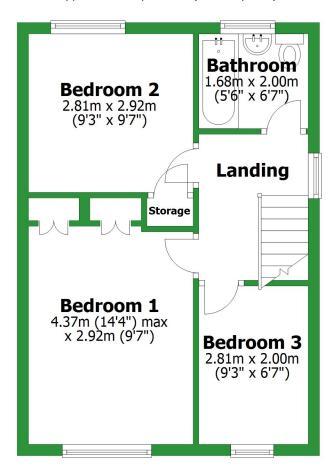


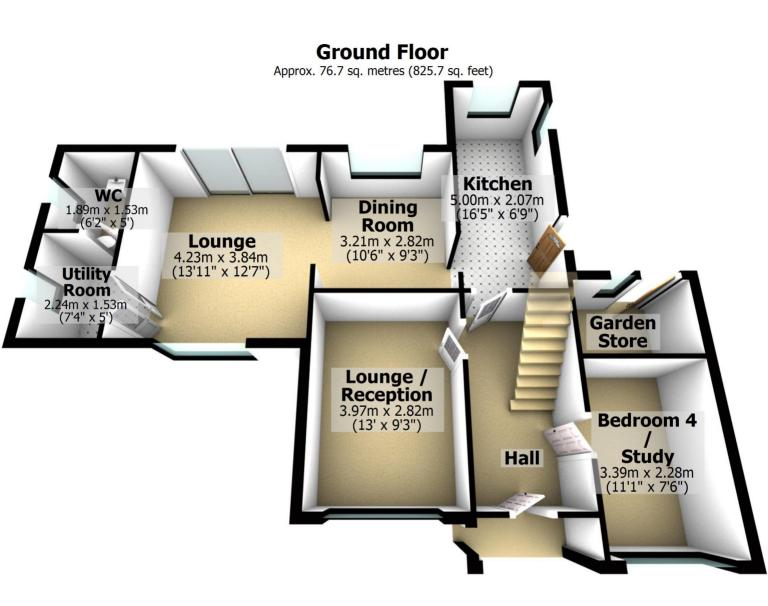
Total area: approx. 112.8 sq. metres (1214.4 sq. feet)

For illustritive purposes only. Not to scale. All sizes are approximate. Plan produced using PlanUp.

## **First Floor**

Approx. 36.1 sq. metres (388.7 sq. feet)





Total area: approx. 112.8 sq. metres (1214.4 sq. feet)

For illustritive purposes only. Not to scale. All sizes are approximate.

Plan produced using PlanUp.

## **First Floor**

Approx. 36.1 sq. metres (388.7 sq. feet) Bathroom 1.68m x 2.00m (5'6" x 6'7") **Bedroom 2** 2.81m x 2.92m (9'3" x 9'7") Landing Storage **Bedroom 1** 4.37m (14'4") max x 2.92m (9'7") **Bedroom 3** 2.81m x 2.00m (9'3" x 6'7")