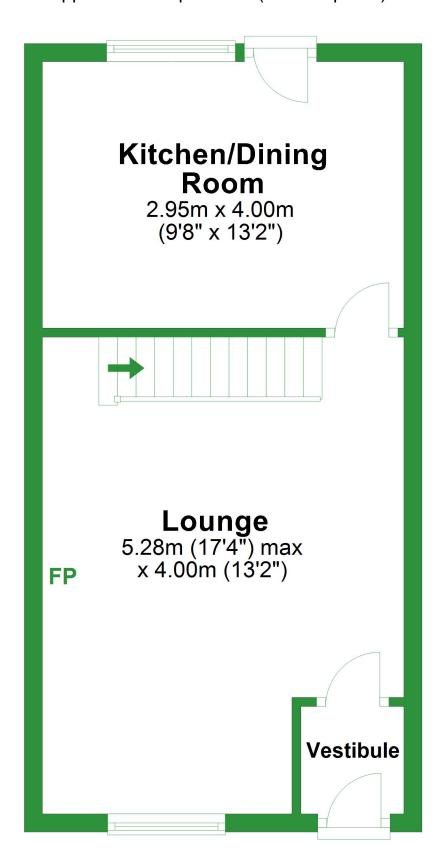
Ground Floor

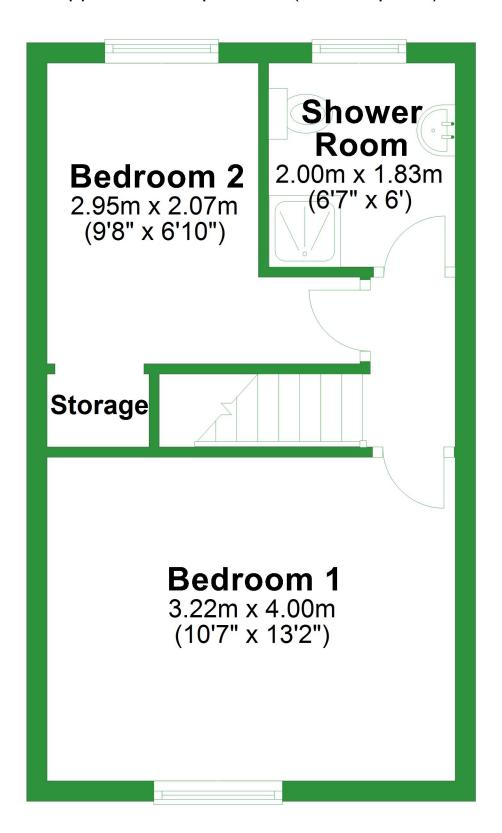
Approx. 33.3 sq. metres (358.9 sq. feet)



Total area: approx. 61.7 sq. metres (664.4 sq. feet)

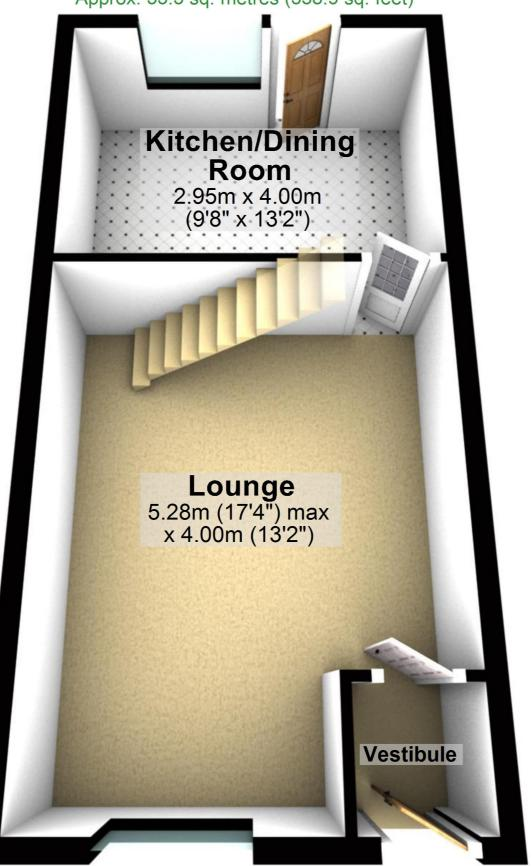
For illustritive purposes only. Not to scale. All sizes are approximate.

Plan produced using PlanUp.



Ground Floor

Approx. 33.3 sq. metres (358.9 sq. feet)



Total area: approx. 61.7 sq. metres (664.4 sq. feet)

For illustritive purposes only. Not to scale. All sizes are approximate.

Plan produced using PlanUp.

First Floor

Approx. 28.4 sq. metres (305.4 sq. feet)

